Pacific Northwest Clean Water Association



Newsletter Fall 2010



#### **SERVICE PROJECT**

Two committees co-ordinate project in Bend

**FEATURE FOCUS: WATERSHED MANAGEMENT** Starts on page 15

**WILLAMETTE RIVER SEAWALL** 

The Laurgaard Plan



## Advancing UV Technology

As your needs evolve, so too does our UV technology. Over the years we have introduced many industry firsts, and we're ready to introduce many more. For instance, we will help you reduce footprint while increasing operational efficiency (yes, it can be done). And we will provide you with more options when it comes to customizing a UV system that suits your needs and budget (yes, it can be done too).

Our UV technology and products are evolving. Stay tuned to trojanuv.com for more details.

## We've Got You Covered





PNCWA is made up of people doing a great job. Want to see your organization's great people on this page? If you are a PNCWA member, please email your high resolution photo to mikerainey@ pncwa.org, with the names and location of the photo. Contact the PNCWA office for assistance.

#### Operations at the City of Redmond, OR

Back Row Left to Right- Mark James, Collections Utility III, Chris Miccolis, Wastewater Operations Manager (Former Oregon Treatment Operator of the Year), Rob Carlson, Treatment Operator III

Middle Row Left to Right- David Wegener, Collections Utility II, Larry Morse, Environmental Programs Coordinator, Hoss Abbas, Treatment Utility III (former Oregon Treatment Operator of the Year), Kevin Roberson, Treatment Operator II, Linnea Edwards, Admin Assistant III, Chris Doty, Public Works Director

Front Row Left to Right-Jason Blackwood, Collections Utility II, Bill Strait, Collections Coordinator (Former Oregon Collections Operator of the Year), John Saharski, Collections Utility III, Brad Briggman, Lead Treatment Operator, Shannon Taylor, Wastewater Division Manager

Not pictured: Gary Sundberg - Treatment Operator II

#### **TABLE OF CONTENTS**

7	ANKENY PUMP STATION	17	A DIFFERENT WAY TO VIEW WET WEATHER PERMITTING –AND STILL MEET REGULATORY REQUIREMENTS
15	WATERSHED MANAGEMENT		
16	EPA'S FOCUS ON WATERSHEDS	20	NATION'S FIRST INTEGRATED MUNICIPAL WATERSHED-BASED NPDES PERMIT

#### **DEPARTMENTS**

5	From the President	18	Committee Focus-Public Education
6	Committee Focus-Scholarships	19	From the Office
8	Committee Focus-Asset Management	22	Membership
9	Committee Focus-POMC	24	Committee Focus-Safety
11	Committee Focus-Collections Systems	25	Section News
12	Committee Focus-Students and Young Prof.	26	Kev Volunteers - Contacts

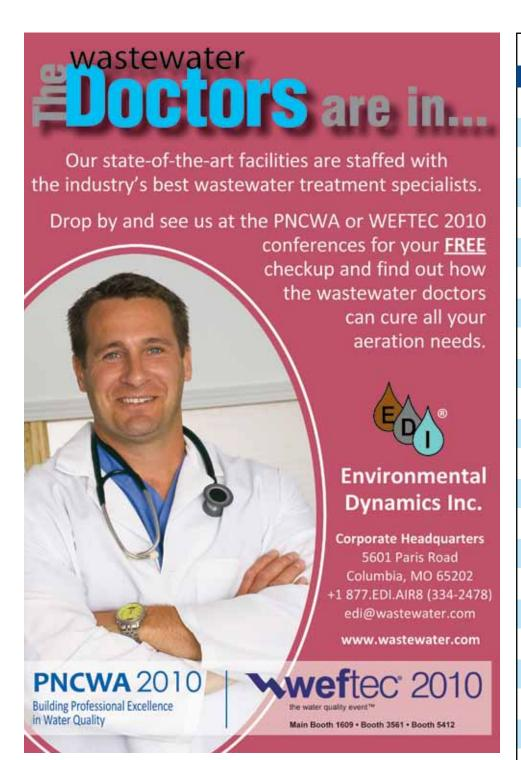
#### COVER PHOTO: CANOEISTS ON THE TUALATIN RIVER, OREGON BY MICHAEL WILHELM (WILHELMPHOTO.COM)

#### MISSION STATEMENT

Pacific Northwest Clean Water Association (PNCWA) is dedicated to preserving and enhancing the water quality in the states of Idaho, Oregon and Washington. We promote the professional development of our members, the dissemination of information to the public, and the advancement of science and technology needed to protect the water environment.

#### VISION STATEMENT

The Pacific Northwest Clean Water Association will ensure clean, sustainable watersheds for future generations.



Pacific Northwest Clean Water Association | PO Box 1075 Caldwell, ID 83606 | 208.455.8381 www.pncwa.org

## NEWSLETTER

**EDITOR** Sheri Wantland, Clean Water Services, Hillsboro

To contribute an article, contact Sheri Wantland, 503.681.5111 or wantlands@cleanwaterservices.org. Newsletter articles reflect the author's opinions and not necessarily those of the PNCWA Board of Directors or Water Environment Federation. The PNCWA newsletter is published quarterly, © 2010 Pacific Northwest Clean Water Association. Change of address inquiries should be directed to the PNCWA office.

#### **ART DIRECTOR**

Kevin Hayes, Clean Water Services, Hillsboro

### **EDITORIAL ADVISORY BOARD SPRING 2010**

Andy O'Neill, Rural Community Assistance Corp, Spokane, WA Susanna Leung, Carollo Engineers, Seattle, WA Chris McCalib, Lakehaven Utility District, Federal Way, WA David Keil, HDR Engineering, Boise, ID Adam Zabinski, Newberg, OR

### ADVERTISERS INDEX

Advertiser	Page
APSCO apsco-inc.com	13
Black & Veatch bv.com	7
Brown & Caldwell brwncald.com	14
Carollo Engineers carollo.com	31
DHI Water & Environment dhi.us	19
EDI (Environmental Dynamics) wastewater.com	4
ENECON enecon.com	19
Energy Smart Industrial energysmartindustrial.com	31
GE Water & Process Technologies ge.com/water	5
Granich Engineered Products granich.com	12
HDR Engineering hdrinc.com	9
Huber Technology, Inc. huber-technology.com	22
Hydro International hydro-international.biz	11
Jacobs Engineering Group jacobs.com	29
J-U-B Engineers jub.com	8
Kennedy/Jenks Consultants Kennedyjenks.com	14
Murray, Smith & Associates msa-ep.com	23
MWH mwhglobal.com	23
Parametrix parametrix.com	25
Parker Ag Services parkerag.com	29
Penn Valley Pump pennvalleypump.com	6
Schwing Bioset schwingbioset.com	32
Tetra Tech tetratech.com	29
Treatment Equipment Co. treatmentequipment.com	10 27
Trojan Technologies trojanuv.com	2

#### Advertising information www.pncwa.org/page/Newsletter

Michael Rainey or Nan Cluss

208.455.8381

mikerainey@pncwa.org nancluss@pncwa.org PNCWA

PO Box 1075 Caldwell, ID 83606

I find it appropriate that this issue of the newsletter focuses on Watershed Management considering "Challenges in the future of Watershed Management" is the theme of the upcoming PNCWA Conference. This is a topic of particular interest to everyone in the Pacific Northwest as those west of the Cascades have been blessed with ample water in decades past, while water shortages have frequently occurred east of the Cascades. Whether or not you believe in global warming and its wild card effect on water distribution, we know that increasing population will exert mounting pressure on existing water supplies.

The watershed approach to clean water attempts to meld our vast and complex uses of water, and makes aquatic habitat protection everyone's concern and responsibility. Human activities cannot be considered separately from the environmental health of a watershed. We shouldn't vaguely assign all responsibility

to someone else; all of us together, past and present, have created the current precarious balance of resources vs. demand. If demand continues to escalate, it could increasingly threaten the future health of our rivers, lakes, and oceans.

It is an indisputable truth that we have changed the balance of the natural world for the betterment of humankind. Our environment is the end product of those changes, both the good and the bad. In the past, people sometimes acted without considering how those actions would affect our water supplies. The assumption appeared to be that clean water always has and always would be available. We seem to have forgotten that thousands of U.S. citizens used to die every year from typhoid and cholera. We seem to have forgotten the price a society pays when it does not have access to adequate clean water.

I believe the average citizen is concerned about the general health of the environment, including clean water.



PNCWA President John Shawcroft Veolia Water NA

However, most people rely on the government, water and wastewater professionals, scientists and others to handle environmental problems and fix the damage. Unfortunately, individual action to protect the environment seems difficult, even impossible. It doesn't help when science becomes Continued on page 23

## GE Water & Process Technologies

## Trusted Performance in the Pacific Northwest

More than 40 wastewater plants in the northwest trust ZeeWeed\* MBR to deliver robust and reliable performance that meets or exceeds the most stringent discharge and reuse regulations. Our packaged and custom solutions offer modular flexibility and long-term value for greenfield or retrofit plants of all sizes. Proven to perform in tough applications worldwide, every ZeeWeed MBR is backed by local service, 24/7 support and nearly 30 years of industry expertise.

Learn more at www.ge.com/water or contact our regional representative, APSCO Inc., to put your community on the ZeeWeed map.



GE Water & Process Technologies, Portland: 503.471.1453 • APSCO Inc., Kirkland and Corvalis: 800.791.6195 \*Trademark General Electric Company. May be registered in one or more countries

#### **2010 PNCWA Scholarship Donors**

- \$500-\$999 **Anonymous** Veolia Water NA
- \$250-\$499 Adam Zabinski
- \$100-\$249 Steve James Robert Pailthorp **PNCWA Board Members in** memory of John S. Cluss
- \$99 or below Mike Rainey & Nan Cluss

## Pay it forward! PNCWA Scholarship

Only you can help bring the next generation of wastewater talent through the door by helping PNCWA create a vibrant, sustainable scholarship program.

How? Participate in the 2010 annual conference silent auction. The auction will take place in the grand foyer at the Riverhouse Convention Center on Monday afternoon. We need both auction donors and buyers. Auction items can include theme baskets, vacation rentals, sporting event tickets, or anything else that you think someone would want. Silent auction item donors need to get auction items to the front registration area by 9 a.m. on Monday and will have their names posted prominently on the auction tables. Volunteers will help answer questions and make sure bidders get their prizes.

How else? Donate directly to the scholarship fund. All of our donors will be celebrated at the conference. Donors who contribute \$500 or more will be specially recognized through thank you signs at the conference.

If you have any questions about donations, want to be a volunteer, or have questions about the scholarship, please contact Steve James at (208) 762-8787 or sjames@jub.com.



## **Double Disc™ Sludge Pumps:** Simply, the Best.

### **Our redesigned Positive Displacement Pump** is simpler and more efficient than ever:

- Repair-in-place design reduces downtime, lowers repair costs.
- Fewer moving parts, so there's less to go wrong.
- Needs no routine maintenance.
- Operates at lower speeds, with no sacrifice in performance.
- Lower wear rate for longer life.
- Handles up to 2" solids and line-size semi solids.
- Flow rates 1 1,400 GPM.

## **Penn Valley Pump**

998 Easton Road • Warrington, PA 18976 Ph: 215-343-8750 • Fax: 215-343-8753 www.pennvalleypump.com



#### Represented by:

Goble Sampson Associates, Inc. 1275 12th Ave., NW, Suite 5 Issaquah, WA 98027 Ph: 425-392-0491

Fax: 425-392-9615







Ankeny pump station today

## Ankeny Pump Station and Willamette River Seawall

By Susan Gierga, P.E., Murray, Smith and Associates

Portland's Willamette River waterfront has been the subject of discussion, debate, deterioration, compromise, and renovation ever since William Overton and Asa Lovejoy came on shore in 1843. Dubbed "The Clearing" in 1848, the site of Portland's future downtown was little more than a stopping place along the west bank of the Willamette River used by travelers en route between Oregon City and Fort Vancouver. Soon the trees along the Willamette riverfront were clear-cut and a rectangular grid of buildings took their place. The grid's orientation - perpendicular and parallel to the river - demonstrates the mindset of the city founders: true north and south were not as important as the main source of their livelihood, the river. But, there were problems in the "River City." In 1889, The Oregonian called Portland "the most filthy city in the Northern States" due to the unsanitary sewers and gutters. Also, deteriorating wooden structures along the bank were creating fire and disease hazards.

Citizens created the dock commission in 1910 to clean up the downtown waterfront. In 1920, the "Laurgaard Plan" was unveiled by City Engineer and Oregon's first registered professional engineer, Olaf Laurgaard. His plan called for the construction of a seawall along the harbor, a pump station and interceptor sewer, a public market and a new railway station. Merchants who were tired of their basements flooding voted for the sale of bonds to build the pump station and seawall. The \$2.7 million construction project began in the spring of 1927 and was finished in the summer of 1929.

Designed to protect downtown from flooding, the seawall was built by interlocking timbers known as timber crib construction. Timbers up to 12-inch square were arranged parallel and perpendicular to each other using carved mortise and tenon joinery. The resulting "mesh" was overlain with a concrete face and held in place with timbers driven deep into the embankment. The 32.5foot tall wall extends 5,400 feet from Jefferson to Glisan Streets and has kept the Willamette River from encroaching on the downtown area. In the Great Flood of 1996, waters came within one foot of the top of the seawall. City employees with the help of more than 1,500 citizens built a four foot high, mile long temporary wall to keep the river at bay.

The pump station's wet pit/dry pit originally housed three pumps with a total capacity of 110,000 gallons per minute (gpm) or 158 million gallons per day (mgd) that pumped combined sewage and storm water through the seawall to the river. In 1952 the pump station was reconfigured to pump sewage and storm water either to the river or to the Columbia Boulevard Waste Water Treatment Plant (CBWWTP). At the same time, two conveyance lines, 30- and 42-inch, were constructed under the Willamette River. These pipes carry flow to an east side collector and on to the CBWWTP. Four sewage pumps with a combined capacity of 78-mgd pump sewage/storm water to the CBWWTP. Alternatively, two 45-mgd flood control pumps deliver storm water/sewage directly to the river during extreme storm events. A future pump station upgrade will completely gut the interior and replace pumps, piping, electrical and controls with up-to-date equipment. The City of Portland's Landmarks Commission has required all exterior architectural elements of the pump station to remain exactly as Olaf Laurgaard envisioned them.

Susan Gierga may be contacted at giergas@msa-ep.com.



## **Asset Management: Barriers and Controls**

By Marc Yarlott, Asset Management Committee Chair

This summer, like many of you, I have followed very closely the Deepwater Horizon accident and the resulting oil spill in the Gulf of Mexico. While the loss of human life and the impact to the environment are heart rending, the engineer and maintenance person in me realizes that there must be some design, maintenance, or operational procedure that is the root cause of this disaster.

In my search for answers on the root cause, I came across a video presentation from the Aspen Ideas Conference in Colorado where two drilling experts from Shell Oil discussed the deep water well designs in detail. You can find the video here: http://ydesign72705.blogspot.com/2010/07/criticality-and-deep-water-oil-drilling.html .

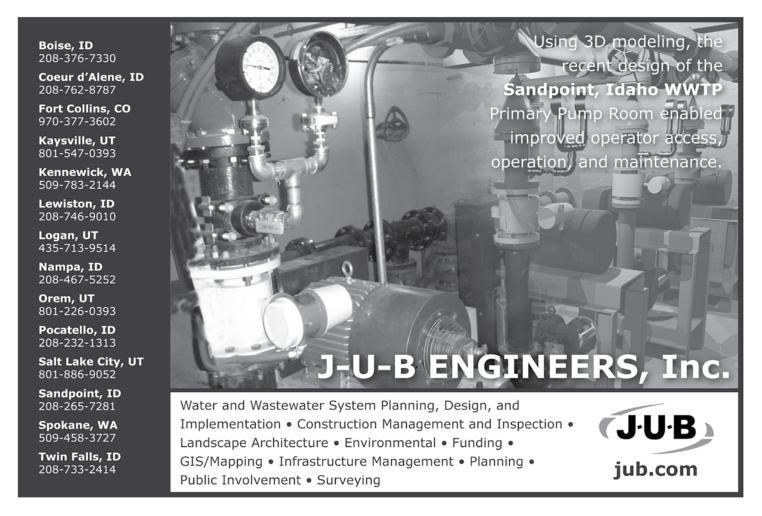
The discussion of these two experts focuses on the need for Barriers and Controls in design, construction, and operation of these deep water wells. While the terminology of Barriers and Controls isn't too common in the Water and Wastewater industry, each of our plants is design with the concept in mind. A "Barrier" typically represents some design function, usually representing a system of assets. A "Control" is an automated

control through local or SCADA and/or a Standard Operating Procedure (SOP) for the maintenance or operation of a function or unit process.

While looking at our plant's operation from a Barriers and Controls perspective is unusual, the concept is very helpful in understanding risk management and why the use of criticality ranking is important. Like BP, Shell, and other deep water drillers, wastewater plant operators and maintainers are managing processes that have the potential to spill and contaminate our watersheds. As we plan our daily operation and maintenance routines, we should always be mindful of priorities developed from a criticality ranking of each system to provide and maintain both Barriers and Controls to protect the watershed we work in.

If you have further interest in articles or information on Criticality and Risk management there are several resources here: http://ydesign72705.blogspot.com/search/label/criticality/risk. See you at the PNCWA 2010 Annual Conference in Bend.

Marc Yarlott may be contacted at marc@wllcamg.com



## What Works!

By Richard Finger, POMC Committee Member

It has been an eventful quarter for the Plant Operations and Maintenance Committee (POMC). Despite some technical issues that required the Computerized Maintenance Management System (CMMS) webinar to be rescheduled, we succeeded in delivering both the Asset Management and CMMS webinars. They were well received with a number of agencies joining in with multiple participants, and input was positive. If you have ideas for future presentations, please pass them on to any committee member. We are also busy preparing for a preconference workshop focusing on improving plant and collection system design to make them operator-friendly. If you are a designer, there will be good information to help you improve your design. If you are involved in operation and/or maintenance, there will be discussions and exercises that will give you an opportunity to provide input to designers to help ensure that your new facilities are designed with your needs in mind. So, please register and plan on attending.

We are still looking for suggestions on "What Works!" We know there are lots of good ideas out there, so please send us your great ideas so we can share them with your peers. Please send photos, descriptions and contact information to me or to POMC Vice-Chair Monica Anderson at manderson@ci.wilsonville.or.us. The POMC

will work with you to write up your solutions and make them available to others in future "What Works!" articles. Remember, your ideas can be how to do things better or more efficiently, or mechanical/physical changes.


For this issue's "What Works!" think about webinars. All operators need to earn CEUs to maintain their certification. With today's shrinking budgets, restrictions on travel and reduced staffing in general, it is becoming more difficult to find opportunities to obtain the necessary training. Even if the training is offered locally so as to avoid travel and lodging/meal costs, it can be guite expensive. Compared to that, webinars can be extremely cost effective. All PNCWA webinars are certified for CEUs. This year the cost to participate is only \$85 per station, no matter how many people attend. All you need is an internet connection to log in and participate at your facility. The only time needed is the actual presentation time. No travel required. If you can get 5 people together for a 2 hour webinar, the cost for 0.2 CEUs is only \$17 per person. Where else can you get quality training and CEUs at such an affordable price? So, consider PNCWA webinars as an efficient and cost effective way of getting necessary training and CEUs.

Richard Finger may be contacted at dick.finger@att.net.


## Innovation

**Sustainable Wastewater Solutions** 

**Wastewater Treatment & Conveyance** Water Quality / Regulatory Compliance **Biosolids Management Odor Control Systems** Industrial Wastewater Water Reuse Planning & Treatment Financial, Rate, & Economic Services **Construction Management** 



Rendering, Mt. Vernon Wastewater Treatment Plant Expansion, Mt. Vernon, WA



Henderson/ML King CSO Project and Pump Station, King County, WA

Bellevue Pasco Burlington Spokane Gig Harbor Portland **Olympia** Boise 425.450.6200 509.546.2040 360.588.7000 509.343.8500 253.858.5262 503.423.3700 360.570.4400 208.387.7000



ONE COMPANY | Many Solutions

www.hdrinc.com

## TEC and ASHBROOK SIMON-HARTLEY BRING YOU SUPERIOR SBR TECHNOLOGY



# PRECISION DECANTING ADVANCED PROCESS DESIGN & CONTROL



- · Positive Solids Exclusion
- · V-Notch Weir Depth Adjustable
- Constant Rate Discharge
- · No Weir Sealing Required
- · No Decant Valve Required
- Energy Efficient Wilfley Weber Aeration





**PROCESS SYSTEMS GROUP** 

Please contact us for more information.



Washington Oregon Alaska Idaho Nevada Northern California

www.treatmentequipment.com

800.454.4306

info@treatmentequipment.com

## WEF, ASCE, NACWA, APWA Release Collection Systems Guidance

Alexandria, Va. - Four associations representing the Nation's wastewater treatment, public works, and civil engineering sectors have released the Core Attributes of Effectively Managed Wastewater Collection Systems, a new document that promotes good engineering practices essential to managing and operating separate sanitary collection systems. As a critical element of wastewater infrastructure, collection systems must be effectively maintained and managed to minimize potential impacts on the water environment. Part of this management includes the control of sanitary sewer overflows (SSOs) and the prevention of discharges into receiving waters in accordance with the Clean Water Act. Complicating these management efforts is the absence of clear federal guidelines on how to best manage separate sanitary collection systems and minimize overflows.

To address this lack of guidance, the four associations—the American Public Works Association (APWA), the American Society of Civil Engineers (ASCE), the National Association of Clean Water Agencies (NACWA), and the Water Environment Federation (WEF) — worked together to produce the first nationally recognized set of practices and core attributes for effectively managed wastewater collection systems. NACWA's Executive Director, Ken Kirk, called the Core Attributes "a significant step towards a consistent national framework for the management of separate sanitary collection systems and a critical element of any future federal rule or guidance to address sanitary sewer issues holistically."

The associations engaged a broad group of industry stakeholders to help identify the core issues and best management practices that make up the attributes. The resulting document is now available for download at ww.wef.org/coreattributesofWWCS. The core attributes are referenced in WEF's recently issued position statement Management of Wet Weather Flows by Municipal Utilities.



## SYP and Public Ed Service Project Planned for Bend



As water professionals, we are very proud of our efforts in the water cycle even though they are largely overlooked by the general populace. Until something goes wrong, the average person in a metropolitan area may not even realize there are processes, pipes, and equipment to deliver clean water and treat the wastewater prior to discharging back into the waterways. This lack of understanding can be attributed to: 1) the fact that we do our jobs so well they go unnoticed, and 2) people are uneducated about the cycle beyond simple graphics. Ask yourself, do my friends and/ or family know the role I play in the water cycle?

Commend yourselves on jobs well done. Then let's get to work on improving the knowledge of others and how we all play a role in the water cycle.

At the PNCWA Annual Conference in Bend, an opportunity to improve students' education will be available to anyone interested. No, you will not be required to entertain 25 teenagers and maintain your sanity. At the Sunday evening Meet & Greet (5 to 7 p.m.) we will be building three different education packages: one for grades 3-5, one for grades 6-8, and one for grades 9-12.



All supplies will be provided, and all that is needed is some simple labor to bring it together.

Once complete, the packages will be available for anyone to pick up and use as educational tools. Examples of where these packages will be useful include:

- · Treatment plant tour groups (age specific)
- · General education outreach materials at various city department offices
- Girl Scout/Boy Scout meetings
- · Home education for your own kids
- · Personal education for anyone else

With the depth of pride we all take in our important industry, this is a great way to help others understand how everyone has an impact on our water cycle.



This service project is sponsored by WEF Students and Young Professionals Committee in cooperation with PNCWA Public Education Committee. If you'd like to get more involved, please contact Public Education Committee Chair Karen DeBaker at debakerK@cleanwaterservices.org


# Turbo



- AMERICAN BASED SERVICE CENTER
- NO WATER COOLING REQUIRED
- SMALLEST FOOTPRINT
- **OPTIMIZED CONTROLS**
- MODBUS INTEGRATION
- WIDEST OPERATING RANGE
- ADVANCED SURGE DETECTION
- 17-4PH STAINLESS STEEL IMPELLER
- **OVER 1600 INSTALLATIONS WORLDWIDE**
- **OVER 30 NORTHWEST INSTALLATIONS**

Contact APSCO today to implement your Energy Savings Solutions!

APSCO INC. - P.O. Box 2639 - Kirkland, WA 98083-2639 - Ph (800) 791-6195 - Fax (425) 827-6171 - www.apsco-inc.com





## Advanced Treatment Short Courses and Plant Tours

combining interactive classroom learning with seeing the technology in operation



Central Treatment Plant City of Tacoma 2201 Portland Avenue

November 16, 2010 8 AM - 12 PM

Registration Cost: \$40 LUNCH INCLUDED Interested in operational modifications to get more out of your primaries or looking to expand within a smaller footprint?

### **Session 1: Enhanced Primary Treatment**

Learn about:

- Current Technologies
- · Process Design and Performance
- Operational Considerations
- Tour of a High-Rate Ballasted Primary Sedimentation Process

For: Operators and Young Professionals, others welcome.

### **4 PDH requested**

Register @ http://www.pncwa.org

Sponsored by the Emerging Technologies Committee Questions? Contact Rick Kelly at rkelly@brwncald.com





## Watershed Management

By Tad Slawecki, LimnoTech and **WEF** Watershed Management Committee Chair

Tatershed management – perhaps first formally practiced in agricultural settings by the US Department of Agriculture – is a systematic process for managing land uses and water uses in a watershed to achieve water quantity and quality objectives that support desired water uses. A holistic approach is used that integrates quantity and quality issues, looks at all stressors and uses, delivers solutions focused on realistic goals, and is based on consensus between stakeholders. The Water Environment Federation (WEF), recognizing that the watershed approach and watershed management are important tools for the preservation and enhancement of the water environment, has had a Watershed Management Committee (WMC) for nearly twenty years.





**Wa-ter-shed**. n. [G. Fr.; wasser water + scheide a place where two things separate]

- 1. The whole region or extent of country which contributes to the supply of a river or lake.
- 2. The natural boundary of a basin. Webster's Revised Unabridged Dictionary, © 1996, 1998 MICRA, Inc. Synonyms/similar: catchment, basin

The WEF WMC is a technical resource for the water environment community on a wide range of topics from nonpoint source runoff and stormwater to surface water quality and ecology. The WMC contributes to WEFTEC technical sessions, specialty conferences and workshops such as the upcoming Impaired Waters Symposium, and WEF publications and webinars. The WMC also collaborates with other WEF committees, such as the Government Affairs Committee and the Collection Systems Committee on development of technical products and to track developments in watershed management.

Some of those important developments in watershed management are presented in this issue of the PNCWA newsletter. Read on to learn more about EPA's renewed focus on watersheds in the Healthy Watershed Initiative, and how watershed-based permitting may be coming to your zip code (in fact, it's arrived in 97123). If you find the watershed approach appealing, the WMC may be for you – stop by http://www. wef.org/Members/page\_committees\_details.aspx?id=2216 and see!

Tad Slawecki serves as the 2007-2010 Chair of the WEF Watershed Management Committee, and is a Senior Engineer at LimnoTech. He may be contacted at tslawecki@limno.com.

## **EPA's Focus on Watersheds**



Denise Keehner

Sustainable Communities. Healthy Watersheds. That's the tagline on the cover page of the EPA's Office of Wetlands, Oceans and Watersheds (OWOW) 2009 Annual Report. PNCWA is honored to have Denise Keehner, director of the OWOW office, as our guest speaker for Opening Session (Monday, Oct. 25 8:30 a.m.) at the 2010

Annual Conference in Bend. In the annual report, Director Keehner fully embraces EPA Administrator Lisa Jackson's stated principles of sound science, the rule of law and transparency as guideposts in restoring America's waters. As OWOW director, Keehner says she will strive to focus resources and efforts in those areas that hold the most promise for delivering significant environmental and human health results.

Recognizing the need to conserve and protect healthy aquatic ecosystems, as well as to restore impaired ones, EPA launched the Healthy Watersheds Initiative which focuses on a holistic approach to protect and restore ecosystems. Protecting watersheds costs much less than restoring waters, so encouraging protection of ecologically valuable systems will save money in the long run.

#### U.S. water resources: a large and diverse portfolio

- 88,000 square miles of estuaries and bays
- 42 million acres of lakes, ponds and reservoirs
- 3.5 million miles of rivers and streams
- 107 million acres of wetlands
- 54,000 square miles of ocean and near ocean coastal shores

SOURCE: WATERSHED VIDEO ON OWOW WEBSITE

#### EPA's Watershed Approach:

- Is hydrologically defined
  - geographically focused
  - includes all stressors (air and water)
- Involves all stakeholders
  - includes public (federal, state, local) and private sector
  - is community based
  - includes a coordinating framework
- Strategically addresses priority water resource goals (e.g. water quality, habitat)
  - integrates multiple programs (regulatory and voluntary)
  - based on sound science
  - aided by strategic watershed plans
  - uses adaptive management



Rock Creek, near Hillsboro, Oregon

EPA's Healthy Watersheds website (www.epa.gov/healthy-watersheds) presents a series of conservation and protection approaches, and links to case studies, funding sources and reports. EPA is also working in partnership with the states on a Healthy Watersheds Initiative National Framework and Action Plan, a companion communications plan, and a set of indicator measures for healthy watersheds.

The Healthy Watershed Initiative was launched because despite significant efforts to restore aquatic ecosystems in various watersheds across the nation, the unfortunate trend is the continued decline of these valuable systems. For example, the rate at which new waters are being added to EPA's listing of impaired water bodies continues to outpace the rate at which restored waters are being removed from this list.

In September 2009 EPA's National Water Program published its first strategy identifying the research needed to achieve its goals, meet statutory obligations, and fulfill court mandates. Covering the period of 2009-2014, the Strategy (available at www.epa.gov/waterscience/strategy) identifies four priority themes: Healthy Watersheds and Coastal Waters, Safe Drinking Water, Sustainable Water Infrastructure, and Water Security. Research needs are divided into five technical tool areas: Aquatic Life Health Effects; Human Health Effects; Method Development; Occurrence and Exposure; and, Treatment Technologies and Effectiveness. The Strategy provides the National Water Program a means to manage its research portfolio, evaluate progress in critical research areas, communicate water research needs to current and potential collaborators, and provide transparency.

Continued from page 18

## A Different Way to View Wet Weather Permitting — And Still Meet Regulatory Requirements

By Pat Bradley, LimnoTech

ischarges that result from rainfall and snowmelt (wet weather events) include stormwater runoff, combined sewer overflows (CSOs), sanitary sewer overflows (SSOs), and peak wet weather flows at publicly-owned treatment works (POTWs). Wet weather discharges are intermittent, somewhat unpredictable, and not easily characterized. They are extremely variable from one wet weather event to the next with respect to frequency, duration, and volume. Controlling these discharges can therefore be extremely challenging. Developing NPDES permit limits consistent with the regulations and protective of water quality standards—at a level with which municipal permittees can comply—is equally challenging.

Over the years since the 1972 amendments to Federal Water Pollution Control Act put the NPDES program in place, the Environmental Protection Agency (EPA) has issued regulations, policies and guidance to help permitting authorities implement the program. Early on these were geared toward specific program areas such as the CSO program or the stormwater program. More recently, EPA has issued policy and guidance to help permittees and permitting authorities implement the NPDES program through use of a watershed-based approach. Given competing demands for resources at the municipal level, local agencies need innovative approaches that provide flexibility for management of wet weather programs in a holistic manner.

Addressing wet weather discharges in a holistic manner can provide for greater efficiency, more comprehensive planning, and less

redundancy among permitting requirements. Nontraditional approaches may be required to address the challenges posed by wet weather discharges. Such challenges must be addressed on several fronts:

- Ensuring that the existing framework of regulation and policy is fully implemented for those discharges covered by existing programs.
- Adjusting this framework to reflect the difficult decisions municipalities face in controlling episodic, variable, and largely unpredictable wet weather discharges.
- Supporting flexible local decisionmaking to achieve watershed objectives in the most cost-effective manner.

The existing regulatory framework is actually well-suited for implementing the NPDES program on a watershed basis. The regulations provide a system for considering all sources and a process for controlling sources as needed. The system relies on the development of clear performance requirements without dictating the actual treatment or processes that must be used to control the discharge of pollutants. Using this performancebased approach and looking from the perspective of the watershed can allow the permittee to work with the permitting authority to determine the best mix of actions and to prioritize these actions to meet the goals of the watershed. This approach is different than the traditional approach of going source by source to identify individual permit limits that will comply with water quality standards. It provides more flexibility than the traditional approach but



also requires more initiative and planning. The tradeoff can be more environmental benefit and wiser use of scarce resources.

Applying the watershed approach in the context of controlling wet weather discharges calls for consideration of the different types of discharges involved and of innovative approaches for developing permit limits and requirements. Development of technology-based limits and the assessment of need for, and development of, water qualitybased limits are also considerations.

Pat Bradley, a Senior Scientist at LimnoTech, previously served as the Assistant Chief of the State & Regional Branch in the Water Permits Division at US EPA Headquarters. This article was originally published in Matters, the quarterly publication of the Michigan Water Environment Association.

NPDES stands for National Pollutant Discharge Elimination System. The purpose of the NPDES program is to ensure that all facilities that discharge to waters of the United States meet the technology-based and water-quality based requirements of the Clean Water Act.

## LOTT's Water Education and Technology (WET) Center Opens

LOTT Clean Water Alliance in Olympia, Washington, opened its new Water Education and Technology (WET) Center in August. The WET Center, housed in the lobby of LOTT's new Regional Services Center, is 2,400 square feet of interactive exhibits and computerbased activities for all ages. Exhibits focus on the importance of clean water, the science of wastewater treatment and reclaimed water production, and tips for helping the environment, including water conservation. Visitors can use a giant calculator to find out

how much water they use in a day, see real time data about how much wastewater flows into the treatment plant, view microscopic organisms that help with the treatment process, build a reclaimed water distribution system with purple pipes, take a virtual challenge as a LOTT engineer, and much more. An exhibit gallery guide, education menu, and WET Center newsletter can be downloaded at www.lottcleanwater.org/education.htm.



Artist's rendering of front entrance.



Students learn basic fundamentals of clean water.

#### EPA'S FOCUS ON WATERSHEDS Continued from page 16

Also recently posted on the EPA website is the FY 2009 National Water Program Best Practices and End of the Year Performance Report. Included are performance highlights for the Puget Sound Basin and the Columbia River Basin. Goals for the Puget Sound Basin are to improve water quality, lift shellfish harvest restrictions, remediate prioritized contaminated sediments, and restore estuarine wetlands. For the Columbia River Basin, goals are to protect, enhance, or restore wetland and upland habitat in the Lower Columbia River watershed, clean up contaminated sediments, reduce contaminants of concern found in water and fish tissue. http://www.epa.gov/water/waterplan/fy09.html.

n a level geared more to the general public, a 2007 OpEd piece entitled Building Livable Communities Starts with a Watershed Address by then EPA Assistant Administrator for Water Benjamin Grumbles said, "Children learn about their place in the world—their street address, city, and zip code at a very early age. But there is another important dimension to our lives that is also important to our sense of place—our watershed or ecological address. The future of the planet and the protection of the nation's water resources depend on a universal understanding and appreciation of watersheds." The full text is available on the Healthy Watersheds website.

"I started out thinking of America as highways and state lines. As I got to know it better, I began to think of it as rivers. America is a great story, and there is a river on every page of it."

Charles Kuralt, American Journalist

## A Look Backward by Nan Cluss, PNCWA Manager

My dad used to say he pretty much had done everything he wanted to in his life, that he had accomplished everything he wanted to (except driving every road in the county he lived in and reading through an unabridged dictionary from A-Z). After he died this past spring, we received a letter from the executive director of the national fraternity that he had been very actively involved with for a majority of his adult life. The letter stated that Dad's volunteer service to the fraternity was legendary, and referenced his receiving the highest honor the fraternity awards to volunteers in 1984. He died 26 years later at the age of 93. It was a great letter. My sister and I wish he could have seen this letter because toward the end of his life, he felt forgotten by the organization he had served for so long.

As his circle of acquaintances got smaller as he got older, and he became less active in many things, he couldn't reach out as well to the many individuals he had worked with throughout his life, often as a volunteer. And the various organizations, especially the fraternity he had so selflessly served...it's not that "they" or "it" forgot him, because, after all, an organization doesn't do anything on its own.

My sister and I knew that he wasn't really forgotten but that time had passed, volunteers had changed and people were very busy in the day-to-day functions of keeping the organization alive and abreast of the present while planning for the future.

But it got me thinking of the people out there who served our organization with years of their lives as volunteers, some many years ago, who may be out there sometimes wondering if we remember their contributions to PNCWA.

Each year our conference program lists all the PNCWA Past Presidents. These are just some of the people who have given multiple-year commitments as volunteers to our organization. If you recognize a name on that list this year and have a chance to reach out and say thanks, please do. (If you are a member, when you log in to the PNCWA website, you can access contact info for other members.)







Nan Cluss

Michael Rainey

Here are just a few I'll thank right now:

Marvin Runyan (1958-59)

Robert Sylvester (1959-60)

Chuck Zickefoose (1961-62)

James Boydston (1967-68)

Walter Saxton (1969-70)

Robert Pailthorp (1974-1975)

And to all volunteers who have contributed in any capacity and at any time to keeping PNCWA alive and thriving over the years and who have helped build the foundation that we operate from today, thank you. Thank you very much.

## high performance polymer systems

ENECON is a recognized leader in the field of High Performance Polymer Systems. Our products are used for repairing, rebuilding, resurfacing and protecting all types of waste water treatment machinery, equipment and structures, such as:

- pump casings
- impellers
- valves
- tanks
- rake arms
- sluice gates
- digesters
- clarifiers
- presses
- weirs
- lift stations
- piping
- conveyance systems
- · containment areas



For all your repair and maintenance needs!

www.enecon.com Toll Free: 888-4-ENECON

## Nation's First Integrated Mur

Article compiled by Sheri Wantland who may be contacted at wantlands@cleanwaterservices.org

The nation's first integrated municipal watershed-based NPDES permit was issued to Clean Water Services in March of 1994. The permit integrated wastewater and storm water permits, and opened the regulatory framework to address water quality improvements for an entire watershed rather than focus on discrete sources of pollution. The innovative permit pierced the divisions between water quality (Clean Water Act), water quantity (water supply) and wildlife habitat (Endangered Species Act), and recognized that the natural systems that water quality standards are intended to protect do not follow jurisdictional boundaries. The permit also set the stage for Oregon's first water quality trading program.

Clean Water Services (District) is a water resources utility serving 527,000 residents in the Tualatin River Watershed of urban Washington County, Oregon. In collaboration with 12 member cities, the District protects public health and the environment, and spearheaded the successful Tualatin River cleanup. The Tualatin River Watershed is an uncommon, if not unique, situation. Because the community has invested more than \$700 million in its wastewater and storm water infrastructures, riparian area enhancement and cold water reservoir releases, as well as the green infrastructure of the Tualatin River, its tributaries, and associated water resources, the river is healthier today than in generations. Four world-class wastewater treatment facilities, comprehensive storm water management, unprecedented



Durham AWTF in Tigard, Oregon

partnership and co-implementation of complex water quality regulations, and nationally-acclaimed leadership made Clean Water Services an ideal candidate for a new type of permit.

Continually emerging challenges call for a more cohesive strategy than conventional regulations and old school pollution control. This permit allows regulators, permit holders and the community to strive for the greatest environmental benefits while meeting water quality standards. The flexibility of trading water quality "credits" allows watershed-wide management of treated effluent and storm water runoff. And, the District finally gets credit for discretionary activities such as riparian habitat improvements and flow augmentation.

Specifically, the permit allows water quality trading for CBOD and Ammonia

between the Rock Creek Advanced Wastewater Treatment Facility (AWTF) and the Durham AWTF. It also allows trading for thermal loads between treatment facilities and the release of stored water from reservoirs, as well as streamside tree planting activities that create shade outside and inside the District's service boundary. The permit also established performance benchmarks for activities by the District and its member cities and Washington County, which are co-implementers of the Stormwater Management Plan.

When the 2001 Temperature Total Maximum Daily Load (TMDL) for the Tualatin River placed stringent thermal loads limits on the Rock Creek and Durham AWTFs, the District concluded that energy guzzling chillers would be prohibitively expensive and would not benefit water resources. Instead, the decision was made

## icipal Watershed-based NPDES Permit



Clean Water Services has water rights in Hagg Lake (pictured) and Barney Reservoir to release cool water to the Tualatin River in the dry months.



Clean Water Services welcomes tours of its wastewater treatment facilities (shown: visitors tour the Durham AWTF).

to plant trees in riparian areas along the Tualatin River and its tributaries and to augment flow using District-owned stored water in Hagg Lake and Barney Reservoir. The Temperature Management Plan (TMP) documents the District's approach, including the Thermal Load Credit Trading Plan and methodology for calculating thermal credits.

The successes reported in the 2009 TMP annual report are summarized here. During the 5-year permit period (February 2004-January 2009), the District successfully offset the entire thermal load from the Rock Creek and Durham AWTFs with flow augmentation and riparian planting. In those five years, the average thermal load discharged by the AWTFs after credit for flow augmentation was 246 million kcal/ day, while the riparian planting projects generated 295 million kcal/day of shade credits.

The District's collaborative, cost effective riparian enhancement programs are improving the overall health of the Tualatin River watershed and providing ancillary ecosystem services. Since 2004, more than 35 miles of stream corridors have been restored and revegetated with more than


4.3 million native trees and shrubs. Trees and shade provide many benefits and cool the water, stabilize stream banks, create habitat for aquatic and terrestrial species, and buffer storm water runoff. Cool stored water releases and highly-treated effluent contribute both environmental and socioeconomic benefits, providing a sustainable

base flow to the main stem of the Tualatin River during the summer and early fall months. And, cooler water has more oxygen to support aquatic life.

Clean Water Services is celebrating its 4oth anniversary. For more information, please visit cleanwaterservices.org



Tree for All volunteers have planted more than half a million native trees in the Tualatin River Watershed since 2005.



704.949.1010

huber-technology.com/rok4.htm



## **PAY IT FORWARD** 1st Annual PNCWA Silent Auction to Raise Money for Future Generations of Water Quality **Professionals** Monday, October 25, 2010 Held at the 2010 Annual Conference in the Main Foyer





of the Convention Center



### Welcome to new members of PNCWA!

The people listed below have become members of PNCWA from June through mid-August. The list represents both WEF/ PNCWA new members and transfers from other Member Associations to PNCWA as well as new PNCWA-only members. Welcome to all of you. Please let us know how we can best serve your needs and interests and how you would like to be involved.

Brent Armstrong, City of Shelton

Steve Bacon, Clark Regional Wastewater District

John Barton

Bradley Bjerke, Forsgren Associates

Brietta Carter, University of Washington

Cameron Clark, CDM

Dana Clarke-Devin, Brown & Caldwell

Clyde Crawford

John Damitio, LOTT Wastewater Treatment Facility

Tony Degn, City of Medford

Karen Du Bose, Water & Environment Solutions

Chad Hanson, City of Medford

Colleen Harold, City of Portland

Jeremy Hollingsworth, Brown & Caldwell

Matthew Houser, CONTECH

Elaine Huber, City of Battle Ground

Alan Hunter, Salmon Creek WWTP

Ponald Hurdle, Southern California Edison

arin Janda, Mukilteo Water & Wastewater District

hannon Jones, Oregon DEQ

arla Kasick, RH2

ndrew Kimmel, Project Engineering Consultants

tephen Lampert, City of Hillsboro

arret Lawson, Hach

ee Mellish, Liberty Lake Sewer & Water District

hris Miccolis, City of Redmond

en Moser, City of Ashland

onald Parker, Associated Earth Science

arry Parsons, City of Coeur d'Alene

like Pina, IDEX Corp

oug Quinn

m Remitz, City of Coeur d'Alene

ory Routhe, City of Bellingham

yan Sandhu, Clean Water Services

alph Scott, City of Medford

ictor Santa Cruz, Inland Empire Utilities Agency

/illiam Strait, City of Redmond

unter Tibbals, Clean Water Services

latt Wales, City of Portland

ui Ward, Om Creation Studio

oug Welch, Gray & Osborne Inc


cott Wilson, City of Seattle Public Utilities

avid Wingate

#### FROM THE PRESIDENT Continued from page 5

so politicized, as in the controversy over global warming, that science becomes swamped by rhetoric.

As water and wastewater professionals, I think we must lead the efforts to protect water quality. The truth is, clean water cannot be protected without broad participation from all peoples today and into the future. If the fundamentals of watershed management are to work, WEF, PNCWA and other environmental organizations must be essential players and we must think of creative ways to involve all levels of society in our efforts. Perhaps the best idea is to start with our schools and instill the values of environmental stewardship at an early age. We cannot be bystanders and expect to alter the human patterns of the past. So, get involved, stay involved, and as our kids would say, help save the planet.





## CCWWTP Safety By Steve Hanenburg, Chambers Creek WWTP

We all face similar safety issues at wastewater treatment plants, although no two plants are alike. At the Chambers Creek WWTP in University Place, WA, an additional concern is due to our Fertilizer Manufacturing Facility (FMF) where an Andritz dryer turns biosolids into a dry pelletized product called SoundGRO. The FMF has many safety issues to deal with on a daily basis, such as fall protection on machinery that is three stories high. Most of the equipment has platforms with railings to prevent a fall, and others will be installed for better safety.

The furnace runs at 1200 degrees F and uses 85% biogas and 15% natural gas. We do not have gas storage or gas scrubbing yet, but are discussing them for future improvements. The facility has to be kept as clean as possible because the possibility for an explosion is increased if dust is allowed to accumulate on the equipment. Explosion is also a concern in the storage silos where sensors monitor the

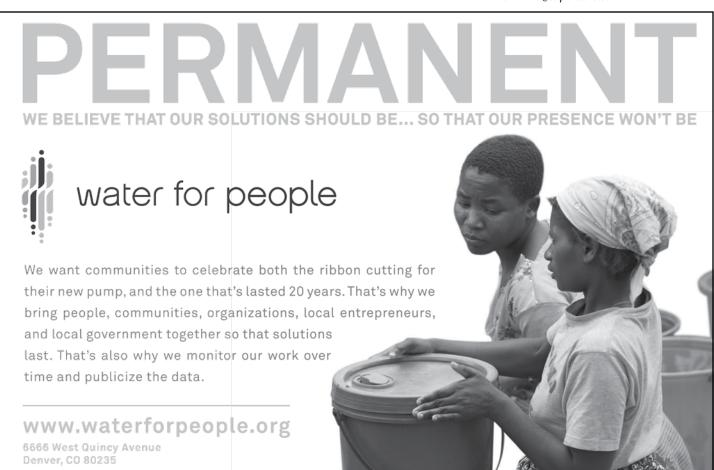
temperature. If the temperature gets too high, the silo is purged with nitrogen gas from a 2,000 gallon tank of nitrogen on hand for this purpose. The temperature gauges are reliable and have set off the nitrogen purge a couple of times. Since we started manufacturing SoundGRO, there have been no fire or explosion incidents. While the FMF is in operation, an operator is on duty 24 hours a day and is not allowed to leave the facility unattended. This is different from other areas of the plant where you can walk away and not worry much.

When some equipment is cleaned there are confined space issues. Inside the equipment, a mask or respirator must be used because of the fine dust that accumulates. The confined space procedures are the same for the FMF as for any other part of the plant. The rescue procedure is to call 911. The fire department is very close and their trained personnel can be on site within three minutes.

We bag our product in 50 lb. bags and larger, up to 1- ton bags, or load directly into a truck if the customer wants it that way. A small amount of mineral oil is added to keep the dust down while bagging and for when the product is used by our customers. It takes two employees to run the bagging machinery, and the bags must be handled properly to avoid back injury. In the four years the FMF has been operating, we have had only one back injury associated with lifting. Forklift safety is also an issue as they are used to move pallets of product to storage or load it on a truck.

We maintain a good safety record because of ongoing safety training, monthly safety meetings, and most importantly the "Safety First" attitude fostered by both management and employees. At the end of the day, I know I've been a success if all my personnel go home in the same condition as they showed up.

Steve Hanenburg may be contacted at SHANENB@co.pierce.wa.us.



## **Section NEWS**

## Southeast Idaho Section (SEIOS)

has been growing steadily over the past few years due to the involvement of a few good people who care about the water and wastewater industry and want to see continued growth and professionalism in the people who make this industry their career. It takes individuals with a passion for people and for the industry to carry forward a volunteer organization such as this, and the SEIOS Board members make it happen. Every other month, the Section meets in a different Area and at five meetings the Area Director is responsible for providing CEU approved training and lunch (mostly provided by sponsors). The Board meets on the months that do not have a Section meeting. December meetings are special, with elections, recognition of corporate sponsors, Operator of the Year Awards, food, a raffle, donations to a local charity, and rubbing shoulders and having fun.

Some really great people serve their fellow operators and volunteer their time to make this Section work and grow. It works because they care about the environment, about doing a good job, and they care about others.

SEIOS 2010 BOARD

President Jeremy Coles, City of Rexburg

President-Elect Jean Gorringe, City of Burley

Past President Larry Martin, City of Idaho Falls

Secretary/Treasurer Rex Moffat, City of Blackfoot

Secretary/Treasurer Elect Alan Giesbrecht, J.U.B. Engineers

Area A Director, John Brown **Freemont County Sewer** 

Area B Director Steve Holyoak, City of Hailey

Area C Director Mike Henricksen, City of Idaho Falls


Area D Director Ralph (Chip) Martini, City of Heyburn

Area E Director Pete Cortez, City of American Falls

Area F Director Wayne Bredehoft, City of Grace **Section Leaders**—email your news and pictures to your Regional Director and copy the newsletter editor, wantlands@cleanwaterservices.org.

## **Puget Sound Section**

will meet on October 5th at the King County, South Treatment Plant in Renton. This is a great opportunity to obtain CEU's, network and share information. Meetings are held quarterly and this will be the last meeting held in 2010.



### Specializing in All Facets of Wastewater **Conveyance and Treatment**

- Facility planning
- Treatment plant design and construction
  - Nutrient removal
  - UV disinfection
  - · Sequencing Batch Reactors
  - · Membrane Bio Reactors
- Pump stations and force mains
- · Collection system construction and rehabilitation



#### PNCWA BOARD OF DIRECTORS

President - John Shawcroft

208.455.3041

john.shawcroft@veoliawaterna.com

President Elect - Andy O'Neill

509.926.5762

aoneill@rcac.org

Vice President - Cyndy Bratz

208.389.7700

cbratz@brwncald.com

Secretary - Heather Stephens

503.295.4911

HeatherStephens@KennedyJenks.com

Treasurer - Shannon Taylor

541.504.5072

shannon.taylor@ci.redmond.or.us

WEF Director - Michelle Burkhart

503.235.5000

michelle.burkhart@ch2m.com

WEF Director - Doug Allie

425.392.0491

dallie@goblesampson.com

Past President - Rick Shanley

503.227.1885

rshanley@carollo.com

OR Regional Director - Max Hildebrand

503.244.7005

mhildebrand@brwncald.com

W WA Regional Director - Kay Hust

360.397.6118 x7004

kay.hust@clark.wa.gov

EWA Regional Director - Thomas (Bud) Ruther

509.527.4509

Thomas.Ruther@ch2m.com

ID Regional Director - Ron Gearhart

208.365.6059

Rgearhart@gwestoffice.net

#### **PNCWA COMMITTEE CHAIRS**

Asset Management - Marc Yarlott

360.635.5453

marc.yarlott@veoliawaterna.com

Awards - Cyndy Bratz

208.389.7700

cbratz@brwncald.com

**Biosolids - Brian Hemphill** 

503.423.3700

Brian.Hemphill@hdrinc.com

Collection Systems - Carrie Pak

503.681.3646

pakc@cleanwaterservices.org

2010 Conference - Susanna Leung

206.684.6532

SLeung@carollo.com

2010 Conference Program - Dan Laffitte

503.244.7005

dlaffitte@brwncald.com

Constitution & Bylaws - Ed Gilmore

503.557.2834

edg@co.clackamas.or.us

**Emerging Technology - Susanna Leung** 

206.684.6532

sleung@carollo.com

**Futures - Rick Shanley** 

503.227.1885

rshanley@carollo.com

Leadership Training - Bob Bandarra

360.778.7735

bbandarra@cob.org

Manufacturers and Reps - Joe Kernkamp

425.822.3335

jkernkamp@apsco-inc.com

Member Services - Brian M. Casey

503 227.1885

bcasey@carollo.com

Newsletter - Sheri Wantland

503.681.5111

WantlandS@CleanWaterServices.org

Odor & Air Quality - Mark Smith

503.977.6673

MMSmith@BrwnCald.com

Operations Challenge - Preston Van Meter

503.295.4911

PrestonVanMeter@KennedyJenks.com

Plant Operations and Maintenance - Ron Moeller

RonMoeller@KennedyJenks.com

Public Education - Karen DeBaker

503.681.3643

DeBakerK@cleanwaterservices.org

Safety and Occupational Health - Mike Myers

360.537.0060

mikeandila.myers@comcast.net

Scholarship - Steve James

208.762.8787

sjames@jub.com

Source Control - Celeste Vialet

503.681.5131

vialetc@cleanwaterservices.org

SSSSS - John Poppe

360.895.2440

jpoppe@wsud.us

Students & Young Professionals - Kristi Nelson

503.423.3700

kristi.nelson@hdrinc.com

Sustainability - Jennifer Belknap Williamson

503.977.6617

jbwilliamson@BrwnCald.com

Water for People - Irene Wall

206.443.3570

irene.wall@tetratech.com

Water Reuse - Dan Ayers

208.389.7700

dayers@brwncald.com

**IDAHO SECTION PRESIDENTS** 

Northern - Rodney Cook

208.882.2725 rcook@ci.moscow.id.us

Southeast - Jeremy Coles 208.359.3035

jeremyc@rexburg.org

Southwest - Doug Rhinehart

208.345.5363

doug@benchsewer.org

OREGON SECTION PRESIDENTS

Water Quality Lab Analysts - Cory Fortez

503.618.3451 gobaltos@earthlink.net

Lower Columbia - Rob Peacock

503.295.4911

robpeacock@kennedyjenks.com

South Central - Bill Strait

541.504.5073

williams@ci.redmond.or.us

Eastern Oregon - Jeff Brown

541.276.3078

jeff.brown@ci.pendleton.or.us

Umpqua Basin - Brian Anderson

541.679.5152

www.renchrat@yahoo.com

Maintenance - Kevin Bruton

541.673.6570

kevin.bruton@ch2m.com

**West Central - Robert Jones** 

503.879.3019

robert.jones@spiritmtn.com

Southwest - Bob Dillard

541.756.6078

treated@verizon.net

#### **WESTERN WA SECTION PRESIDENTS**

Northwest - Gil Bridges

425.355.6637

gilb@mukilteowwd.org

Olympic Peninsula - Bob Thurston

360.301.3535 bobt@correctequipment.com

**Puget Sound - Jim Pitts** 

206.684.2477

jim.pitts@kingcounty.gov

Southwest - Dan Chitwood

360.767.6458

dchitwood@ci.chehalis.wa.us W WA Water Quality Lab Analysts - Jeff Young

360.417.4841 jyoung@cityofpa.us

### **EASTERN WA SECTION PRESIDENTS**

Columbia Basin - Troy Zerb

509.754.2992 wrpwater@ephrata.org

Inland Empire - Jeff Elkins

509.625.4600

jelkins@spokanecity.org

509.575.6077 dbullard@ci.yakima.wa.us

Yakima Valley - Daryl Bullard

**PNCWA OFFICE** 

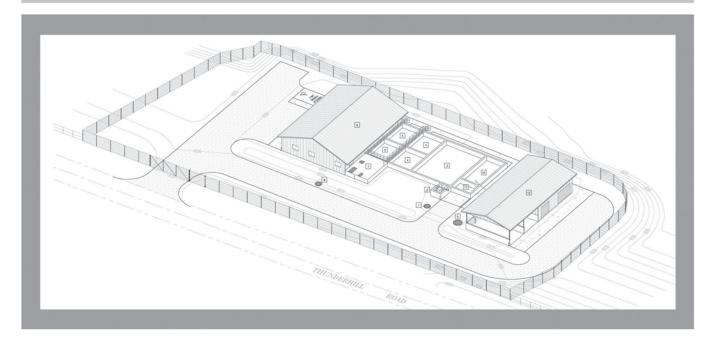
**Association Manager - Nan Cluss** 

208.455.8381

nancluss@pncwa.org

## Lapwai, ID

0.38 MGD Membrane Bio-Reactor



## \$4.5M Construction Cost

DESIGN CRITERIA	INFLUENT	EFFLUENT
BOD	288 mg/l	< 5 mg/l
TSS	250 mg/l	< 5 mg/l
NH <sub>3</sub>	36 mg/l	< 1 mg/l
TKN	50 mg/l	< 10 mg/l TN

## Highlights

2 Operators
UV Disinfection
Idaho DEQ Compliant
Greenfield Construction
Class A Dewatered Biosolids







a division of Eimco Water Technologies

## **PNCWA** 2010

Building Professional Excellence in Water Quality™

## All these Vendors in one place.

The opportunity is yours—

Visit the Exhibit Floor to make the most use of your Annual Conference attendance.

Plant Operations Personnel-

This is a great opportunity to check in with your existing vendors to ask that question that comes up but never gets asked. Have a problem? They might have an easy answer. Also be thinking ahead to what your next steps for technology advances may be. This show is the place to see what companies are offering solutions that may be just the right fit.

Consultants—See the latest equipment unveiled and become more familiar with possible new solutions for you to incorporate in your plans. Use this forum to ask questions of multiple companies offering the same type of product. Meet the people that might be support on your next big project.

The PNCWA Board of Directors and the 2010 Annual Conference Committee urge you to support the vendors by visiting the Exhibit Floor. The exhibitors are an integral part of the PNCWA community!



wwef

Support our Exhibitors A3 Northwest LLC

**ADS Environmental Services** 

AIRVAC, Inc APSCO Inc

Aqua Aerobic Systems, Inc. Ashbrook Simon-Hartley

Azzuro, Inc.

Bainbridge Associates

**BDP Industries** 

Beaver Equip. Specialty Company Inc

Biorem

Blue Water Technologies

Boerger LLC

BPA Energy Smart Industrial Branom Instrument Company

ByoGon

Cascade Integration & Development, Inc.

Con-Vey Environmental Correct Equipment Inc DYK Incorporated ENECON Corporation

Engineered Process Solutions Environmental Dynamics Inc. eRPortal Software Group LLC

FKC Co., Ltd. Gardner Denver

GE Water & Process Technologies

GHD, Inc.

Goble Sampson Associates

Godwin Pumps

Granich Engineered Products

Hark

Hanson Pipe & Precast HOBAS Pipe USA Huber Technology Inc. Instrument Technologies Inc

ITT Flygt

ITT Water & Wastewater USA/Wedeco

James Brinkley Co.

JBI Water

JWC Environmental

Lakeside Equipment Company

Lemna Technologies

Meurer Research, Inc.

MicroSludge

Mixing and Mass Transfer

MJK

Multiform Harvest Inc. Murrell Hickey & Assoc LLC Ovivo (formerly Enviroquip)

Owen Equipment Company

P/W Tech

Parker Ag Services, LLC Parkson Corporation Pedroni & Co LLC

Penn Valley Pump Company, Inc.

Pumptech Inc PureAir Filtration Schreiber

Schweitzer Engineering Laboratories

Selg & Associates, Inc. Severn Trent Services

SFE Global

Sherwin Williams Company Siemens Water Technology

Sprayroq Inc. Tank Connection The Rueck Co., Inc Therma-Flite

Treatment Equipment Company Triangle Pump & Equipment Inc

Trojan Technologies Velocity Dynamics, Inc.

Victaulic

Watson-Marlow Inc.

WEMCO Pump/Weir Specialty Pumps

WesTech Whipps

Whitney Equipment Company Inc.

Wm H Reilly Co Wonderware PacWest WSG & Solutions

Annual Conference & Exhibition Oct. 24-27 BEND, OR

www.pncwa.org/pncwa2010

Pacific Northwest Clean Water Association

## WEFTEC10 Reception





A gathering place for all Pacific Northwest attendeeswith windows overlooking the Mississippi!

When: Sunday, October 3

6:00 PM - 7:30 PM


Where: Compass Room at the

Hilton New Orleans Riverside (conference hotel)

2 Poydras Street, New Orleans

Sponsored by:











Pure Air Filtration



Wm. H. Reilly & Co.



### A WORLD OF WASTEWATER SERVICES

Wastewater collection, treatment, reuse and solids management for NW clients since 1943. www.tetratech.com

Contact Marcos Lopez: (206) 883-9300



## **JACOBS**

Water / Wastewater Leaders in:

- Tunnels / Trenchless Technologies
- Project / Program Management
- Planning and Design
- Construction Management
- Alternative Project Delivery

JACOBS • Bellevue, Washington • 425.452.8000 • www.jacobs.com



## **PNCWA** 2010

Building Professional Excellence in Water Quality™

# All this training in one place... ...one beautiful place.

### Sunday Pre-Conference Workshops:

- Disinfection of Reclaimed Water
- Advanced Activated Sludge Training
- Making Treatment System Design Operator Friendly
- FOG-"WATTS" in it for you?

#### Over 80 Exhibitors

Facility Tours at Bend, Redmond and Sunriver-No Extra Charge!

Keynose Speaker:

Denise Keehner, Director of Office of Wetlands, Oceans and Watersheds, US EPA

#### 126 presentations in the areas of:

Phosphorus Treatment Innovative Planning & Approaches Public Involvement & Education Disinfection Stormwater Nitrogen Treatment Collections Utility Management Sustainability Water Quality Operations Plant Design & Operation **Emerging Contaminants** Greenhouse Gas Utility Management Peak Flow Treatment Pretreatment & FOG Reuse Collection

Advanced Treatment Collections & Pump Stations

MBR

GIS-SCADA-Asset Management Solids Treatment Inflow & Infiltration Clarification

Construction







**Annual Conference & Exhibition** 

October 24-27

The Riverhouse

BEND, OR

Preregistration ends October 15



wef

www.pncwa.org/pncwa2010

1 01



Digestion

Tech Program schedule complete with abstracts and presenter bios online: www.pncwa.org/abstracts10

# Incentives available for water & wastewater system improvements

Financial incentives may be available if your plans to upgrade your water or wastewater system result in electrical energy efficiency improvements. The Energy Smart Industrial program offers incentives through your local public utility for projects that result in verifiable energy savings.

Experienced wastewater specialists are available to help identify eligible projects, provide project support and answer any questions you may have.






#### FOR MORE INFORMATION, PLEASE CONTACT:

Layne McWilliams, PE, JD
Water & Wastewater Sector Specialist
971-244-8581
Layne.McWilliams@EnergySmartIndustrial.com

The Energy Smart Industrial program is sponsored by your local public utility and the Bonneville Power Administration.





## We've gone mobile!

(And we could be coming to your town!)



Schwing Bioset will be unveiling its mobile Bioset demonstration unit at WEFTEC in New Orleans. Immediately after the show it will be travelling to Washington and Oregon to show off how simple "going green" can be. The Bioset process is inexpensive to purchase and operate and, unlike other alkaline stabilization technologies you may be familiar with, it contains dust and odors, ensures homogenous mixing, and is extremely easy to operate.

Contact us today for a demonstration at your plant to see how easy Going Green can be!



www.schwingbioset.com

350 SMC Drive Somerset, WI 54025 Phone: (715) 247-3433



www.goblesampson.com

1275 12th Avenue NW Suite 5 Issaquah, WA 98027 Phone: (425) 392-0491